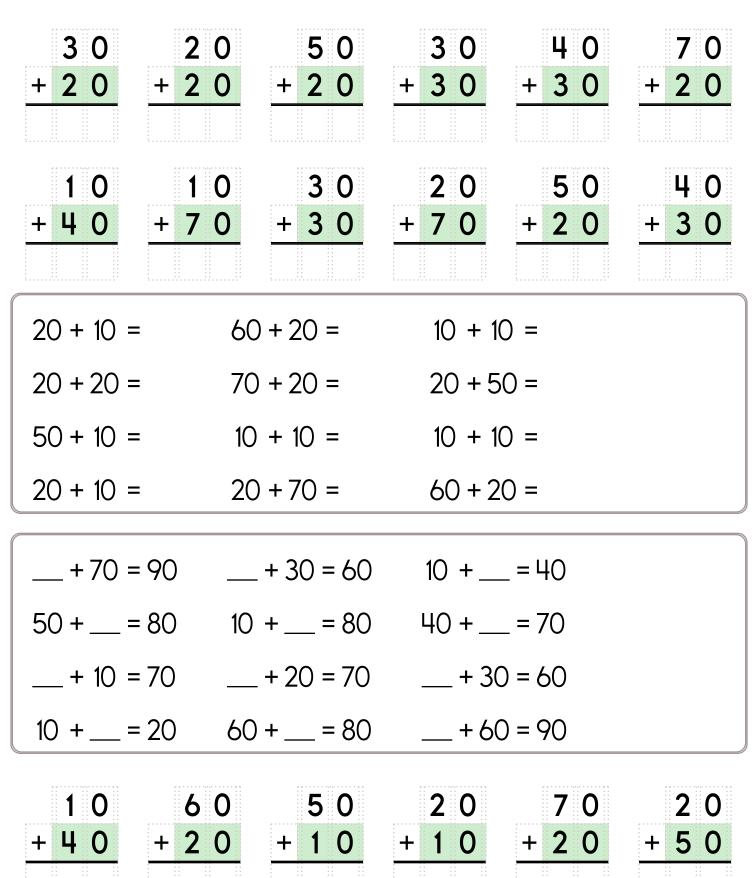


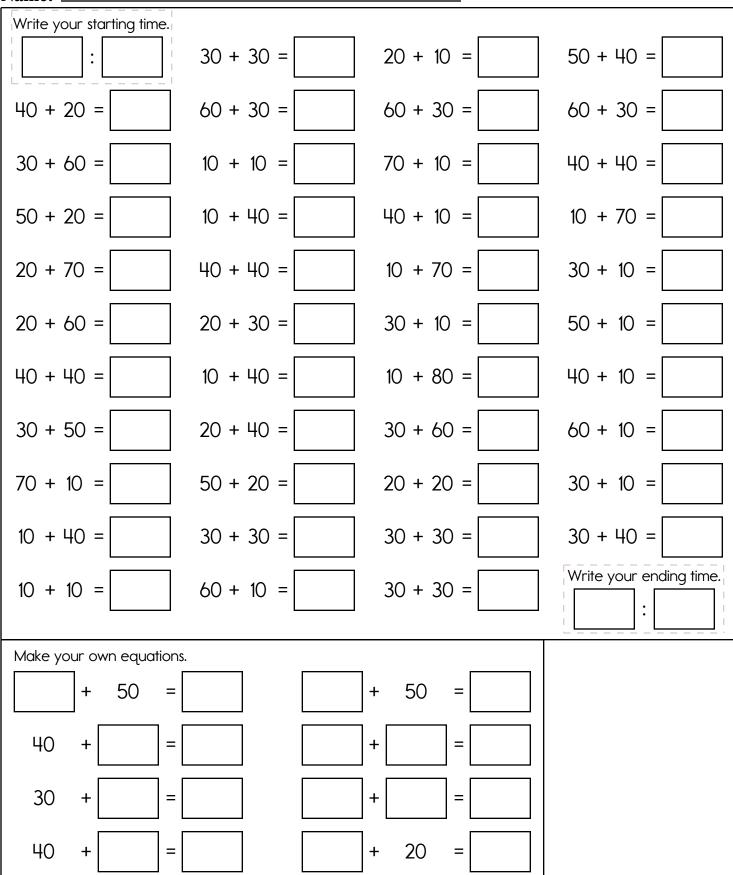
MathWorksheets.com





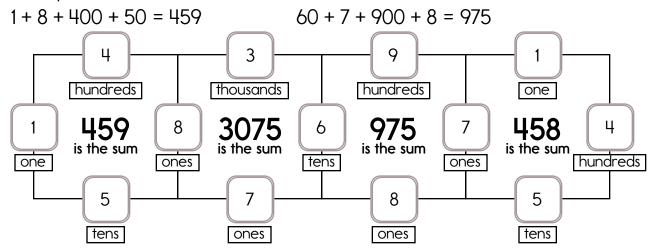
MathWorksheets.com



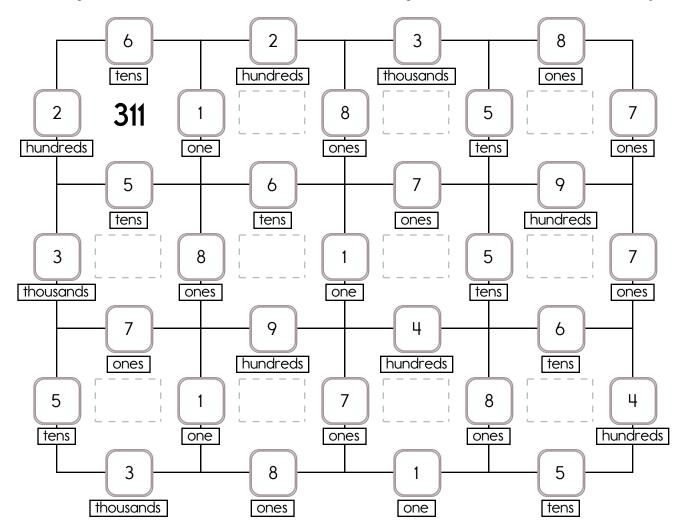



Name:

Fill in the missing numbers. How? The sum of the four surrounding numbers is in the center of each square. Example:

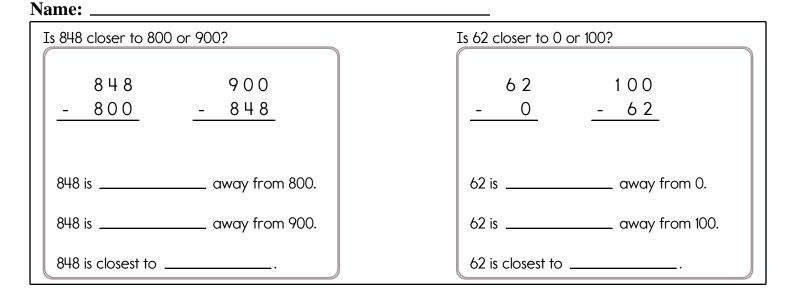


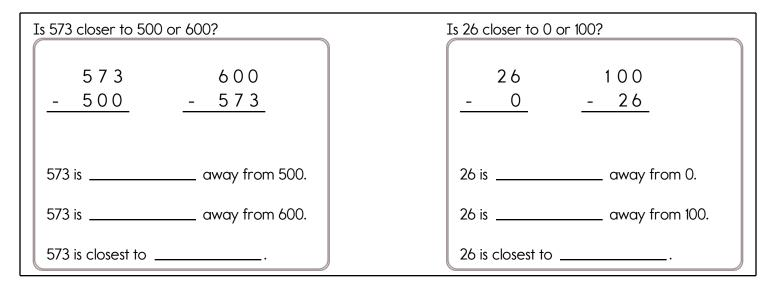
Fill in the missing numbers. How? The sum of the four surrounding numbers is in the center of each square.





Round to the nearest ten. 70 to 74 rounds down to 70.		75 to 80 rounds up to 80.
73 - 70	76 🗕	72 →
80 -	70 -	77 ->
Round to the nearest ten. 40 to 44 rounds down to 40.		45 to 50 rounds up to 50.
50	43 →	¥1 →
46 -	45 ➡	48 →
Round to the nearest ten. 0 to 4 rounds down to 0.		5 to 10 rounds up to 10.
3→0	9 -	7 →
1.→	8 -	5→
Round to the nearest ten. 80 to 84 rounds down to 80.		85 to 90 rounds up to 90.
81 80	86 🗕	84 -
88 -	80 -	90 -
Round to the nearest ten. 30 to 34 rounds down to 30.		35 to 40 rounds up to 40.
38 -> 40	40 -	35 →
36→	39 →	34 -





Is 180 closer to 100 or 200?	Is 734 closer to 700 or 800?
180 200 - 100 - 180	734 800 <u>- 700 - 734</u>
180 is away from 100.	734 is away from 700.
180 is away from 200.	734 is away from 800.
180 is closest to	734 is closest to

Name: ____

