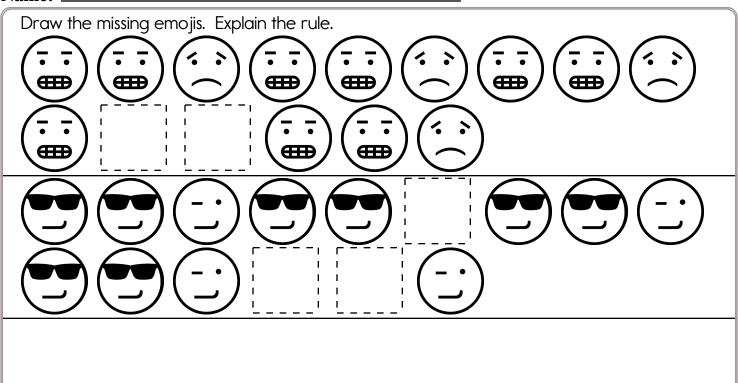
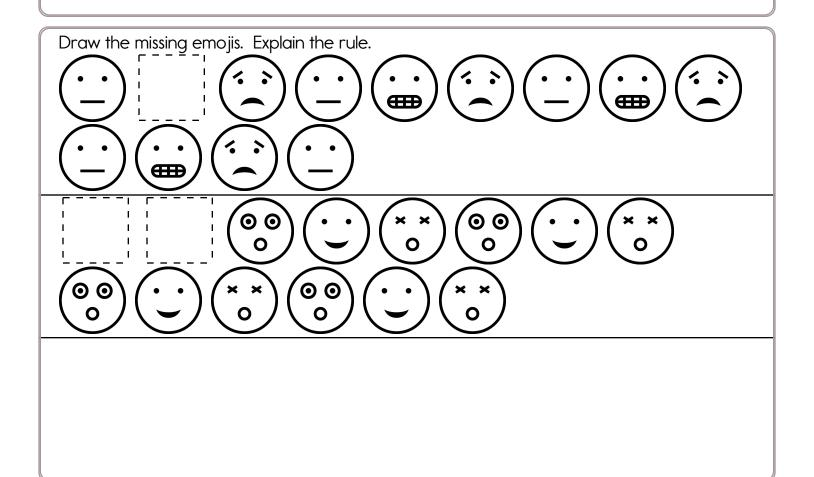
Name:





Name:	

Add 1 or 10.				
42	35	13	22	36
23	43	15	44	12
31	29	28	49	
32	11 37		24 47	,

Fill in the numbers.

32	33	34	35	36	37
		44		46	47
			55	56	57

42			
	53		
·		64	65

53	54	55			
		65			•
	<i>7</i> 4			•	
			•		

		66	67	
85			ı	
95)			

23			27	
53	54			
		•		

26	27		
		58	
			69

	0	m	n	•
1 74	7			_

Kayla picked some flowers for her mother. She picked 7 yellow flowers. She picked 4 red flowers. She picked 6 blue flowers. She picked 7 pink flowers. How many flowers did she pick in all? Wendy picked 12 apples. Amy picked 5 apples. How many apples did they pick in all?

Mary has more than 7 apples. She has fewer than 9 apples. How many apples does she have?

Gavin saw 1 movie about Superman. Hunter saw 2 movies more than Gavin. How many movies did Hunter see?

Complete 1	5	1	5	1	5	1	5	
9	J	g	J	g	J	g	J	
6	3	7	6	3	7	6	3	

Name: _____

Complete	the	pattern.
----------	-----	----------

3 6 9 12 15 18 21

5 10 15 20 25 30 35

2 4 6 8 10 12 14

1 2 3 4 5 6 7

Complete the pattern.

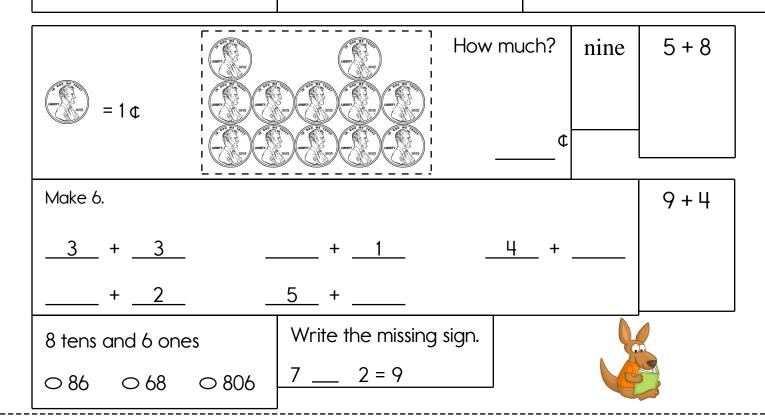
4 8 12 16 20 24

6 8 10 12 14 16

Name:

Gina's father had 30 roses. He put 15 roses in a vase. He put ferns in the vase, too. He sold the vase of roses to Mr. Jones. How many roses does he have left?

Jack walked 3 blocks to the store. He bought some socks. He walked 4 blocks to his grandmother's house. He walked 3 blocks home. How far did he walk in all? Anna picked 8 pink flowers. Then she picked 13 blue flowers. How many flowers did she pick in all?



How many?



Look at the cake pattern. Draw the missing candles on the cake.






















Color in the three months that follow June.

January	February	March	April
May	June	July	August
September	October	November	December

Write the missing number.

1,

2, ____,

4,

5,

6,

7

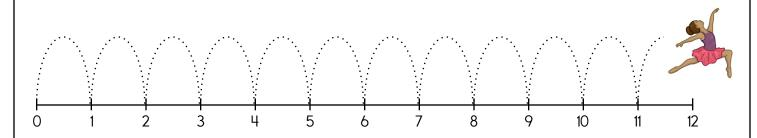
Trace and write.



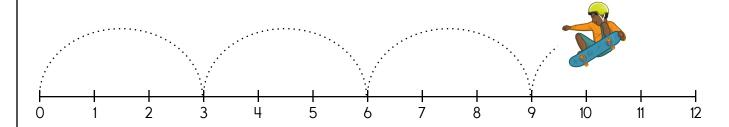


 -	 -	-	-	-	-	-	-	-

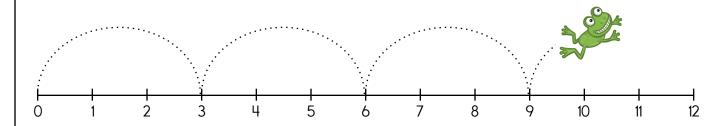
Name:



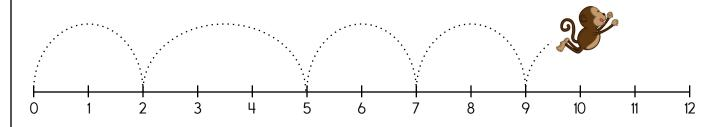
Look at the pattern. The dancer will next go to number _____.



Look at the pattern. The skateboarder will next go to number _____



Look at the pattern. The frog will next go to number ______



Look at the pattern. The monkey will next go to number _____.

There are 6 yellow shirts
and 9 red shirts. How
many shirts are there?

O 3

O 15

01

five | 8 - 5

seven

3 + 4

7 + 4

Draw a line from A to B with the given length. You can go horizontal or vertical.

Do not cross lines. You can go to a dot only once.

•	•	•	+ -	- - B	•	•	•	•	•	•	•	•	•	•	•	- -	- • _A	•	•
•	•	•	<u>.</u> -		- -	•	•	•	•	•	•	•	•	• - ·		- 🕹	•	•	•
•	•	•	•	•	φA	•	•	•	•	•	•	•	● B	- 👈	•	•	•	•	•
•	•	•	•	•	•	•	•	•	•	•	•	•	•	•	•	•	•	•	•
•	•	•	•	•	•	•	•	•	•	•	•	•	•	•	•	•	•	•	•
•	•	•	•	•	•	•	•	•	•	•	•	•	•	•	•	•	•	•	•
•	•	•	•	• Lengt	• -h - 4	•	•	•	•	•	•	•	• I	• eng	• th –	6	•	•	•
				Lingt						Length = 6									
•	•	•	•	•	•	•	•	•	•	•	•	•	•	•	•	•	•	•	- •A
•	•	•	•	•	•	•	•	•	•	•	•	•	•	•	•	•	ЬB	•	•
•	PB	P A	•	•	•	•	•	•	•	•	•	•	•	•	•	•	•	•	•
•	•	•	•	•	•	•	•	•	•	•	•	•	•	•	•	•	•	•	•
•	•	•	•	•	•	•	•	•	•	•	•	•	•	•	•	•	•	•	•
•	•	•	•	•	•	•	•	•	•	•	•	•	•	•	•	•	•	•	•
•	•	•	•	•	•	•	•	•	•	•	•	•	•	•	•	•	•	•	•
			I	Lengt	h = 3	3							I	Leng	th = 1	3			

Name: _____

Write < or > in each circle.

72 71 (

27

38 34

98 92

78 90

14

91 66

83

18

Write how much to add.

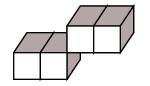
Start with <u>2</u>.

Add <u>2</u>. Repeat.

Start with _____.

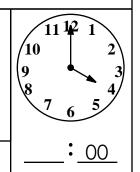
Add _____. Repeat.

How many blocks?



j w y z vuru raher her

11 - 8 zero



eight

 \bigcirc 7 \bigcirc 3

08

2 - 1 = _____

 $\bigcirc 1$

08

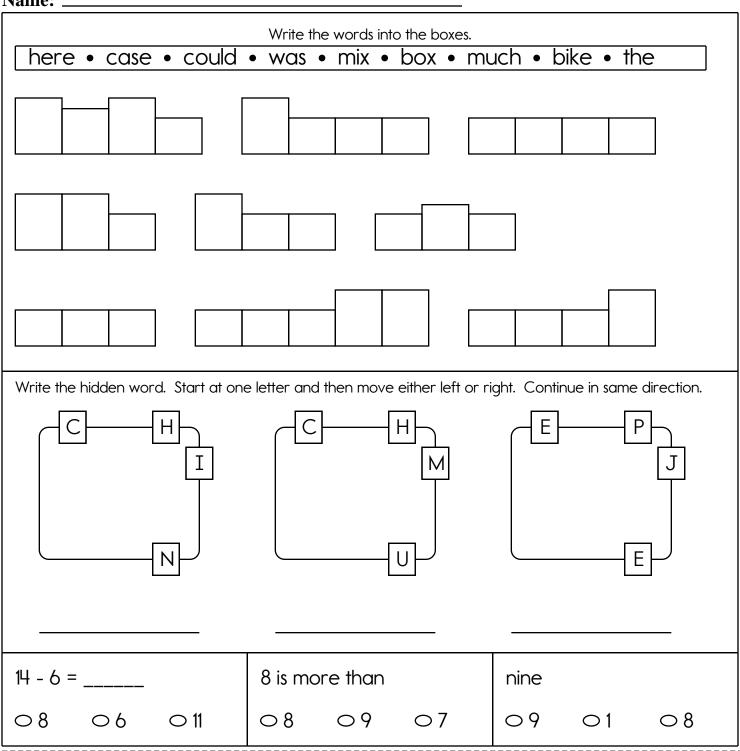
 \bigcirc 12

4 tens and 7 ones

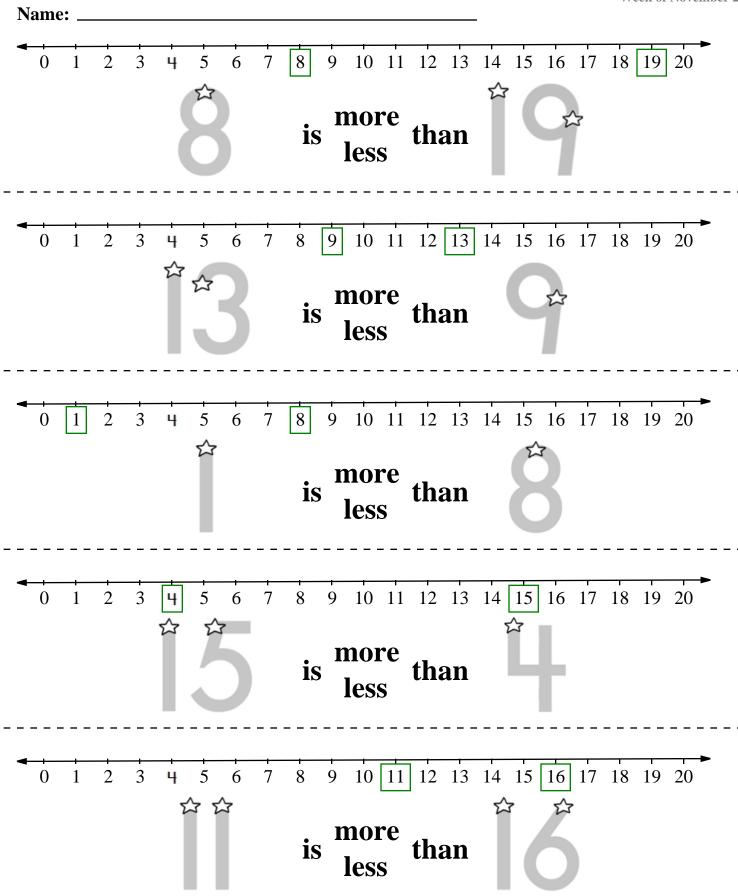
 \bigcirc 74

0.806 047

Name: ____

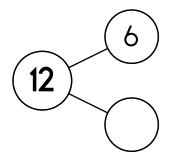


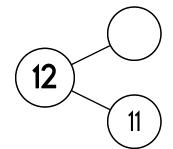
 MOON
 MOON
 OON
 OON
 OON
 ON
 N
 H
 M
 G
 O
 M
 S
 J
 U
 N
 M
 O
 M
 O
 N
 N
 H
 M
 G
 O
 M
 S
 J
 U
 N
 M
 O
 O
 N
 N
 H
 M
 O
 O
 N
 N
 H
 M
 O
 O
 N
 N
 H
 N
 D
 I
 N
 D
 I
 N
 D
 I
 N
 D
 I
 N
 D
 I
 N
 D
 I
 N
 D
 I
 N
 D
 I
 N
 D
 I
 N
 D
 I
 N
 D
 I
 N
 D
 I
 N
 D
 I
 N
 D
 I
 N
 D
 I
 N
 D
 I
 N
 D
 I
 N
 D
 D
 D
 D
 D

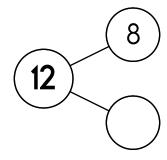


Name: _

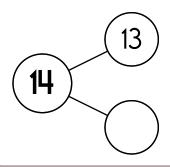
What numbers make 12?

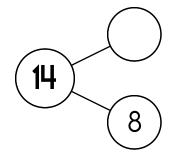


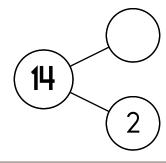




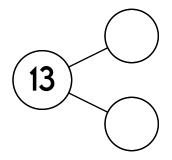
What numbers make 14?

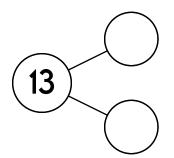


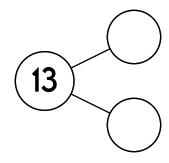




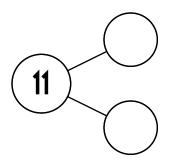
What numbers make 13?

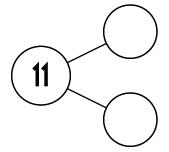


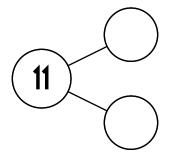




What numbers make 11?







ne:													_				V	Veek o	of Nov	ember 21
Dra	w a	slide	e of	the	shap	e by	mo	ving	g the	shape	e 1 dot	to tł	ne ri	ght a	and 2	2 do	ts up).		
•	•	•	•	•	•	•	•	•	•		•	∳ - ·	- ∳ I	•	•	•	•	•	•	•
•	•	•	•	•	•	•	•	•	•		•	• I	!	•	•	•	•	•	•	•
	•	•	•	•	•	•	•	•	•		•	• -	♦	•	•	•	•	•	•	•
•	•	•	•	•	•	•	•	•	•		•	•	•	•	•	•	•	•	•	•
—	→	•	•	•	•	•	•	•	•		•	•	•	•	•	•	•	•	•	•
•	•	•	•	•	•	•	•	•	•		•	•	•	•	•	•	•	•	•	•
<u> </u>		.1'.1		41	. 1	. 1.		•	41	.1	2.1.4	4	41	• . 1. <i>i</i>	1	2.1	. 4	1		
Dra	.w a	SIIG	e of	the	snap	e by	mo mo	ving	g the	snape	e 3 dots	s to 1	tne r	ight	and	3 a	ots c	lown	1.	
	_	_	_	_		_							_	_		_		_		
	•	•	•	•	1	•	•	•	•		•	•	•	•	•	•	•	•	•	•
•	•	•	•	•	•	•	•	•	•		•	•	•	•	•	•	•	•	•	•
•	•	•	•	•	•	•	•	•	•		•	•	•	•	•	•	•	•	•	•
•	•	•	•	•	•	•	•	•	•		•	•	•	•	•	•	•	•	•	•
•	•	•	•	•	•	•	•	•	•		•	•	•	•	•	•	•	•	•	•
•	•	•	•	•	•	•	•	•	•		•	•	•	•	•	•	•	•	•	•
D		.1'.1		41	. 1	. 1.		•	41	.1	2.1.4	4	41	• . 1. 4	1	2.1	. 4	1		
Dra	.w a	SIIG	e of	the	snap	e by	mo mo	ving	g the	snape	e 3 dots	s to 1	tne r	ight	and	3 a	ots c	lown	1.	
	_																			
	•	•	•	•	1	•	•	•	•											
•	•	•	•	•	•	•	•	•	•		•	•	•	•	•	•	•	•	•	•
	Dra	Draw a Draw a	Draw a slide	Draw a slide of Draw a slide of Draw a slide of	Draw a slide of the state of th	Draw a slide of the shap Draw a slide of the shap Draw a slide of the shap	Draw a slide of the shape by Draw a slide of the shape by Draw a slide of the shape by	Draw a slide of the shape by mo	Draw a slide of the shape by moving Draw a slide of the shape by moving Draw a slide of the shape by moving	Draw a slide of the shape by moving the Draw a slide of the shape by moving the Draw a slide of the shape by moving the	Draw a slide of the shape by moving the shape Draw a slide of the shape by moving the shape Draw a slide of the shape by moving the shape	Draw a slide of the shape by moving the shape 1 dot Draw a slide of the shape by moving the shape 3 dots Draw a slide of the shape by moving the shape 3 dots	Draw a slide of the shape by moving the shape 3 dots to	Draw a slide of the shape by moving the shape 1 dot to the right of the shape by moving the shape 3 dots to the right of the shape by moving the shape 3 dots to the right of the shape by moving the shape 3 dots to the right of the shape by moving the shape 3 dots to the right of the shape by moving the shape 3 dots to the right of the shape by moving the shape 3 dots to the right of the shape by moving the shape 3 dots to the right of the shape by moving the shape 3 dots to the right of the shape by moving the shape 3 dots to the right of the shape by moving the shape 3 dots to the right of the shape by moving the shape 3 dots to the right of the shape by moving the shape 3 dots to the right of the shape by moving the shape 3 dots to the right of the shape by moving the shape 3 dots to the right of the shape by moving the shape 3 dots to the right of the shape by moving the shape 3 dots to the right of the shap	Draw a slide of the shape by moving the shape 1 dot to the right. Draw a slide of the shape by moving the shape 3 dots to the right. Draw a slide of the shape by moving the shape 3 dots to the right.	Draw a slide of the shape by moving the shape 1 dot to the right and 2. Draw a slide of the shape by moving the shape 3 dots to the right and 2. Draw a slide of the shape by moving the shape 3 dots to the right and 2.	Draw a slide of the shape by moving the shape 1 dot to the right and 2 do Draw a slide of the shape by moving the shape 3 dots to the right and 3 do Draw a slide of the shape by moving the shape 3 dots to the right and 3 do Draw a slide of the shape by moving the shape 3 dots to the right and 3 do	Draw a slide of the shape by moving the shape 1 dot to the right and 2 dots up Draw a slide of the shape by moving the shape 3 dots to the right and 3 dots of the shape by moving the shape 3 dots to the right and 3 dots of the shape by moving the shape 3 dots to the right and 3 dots of the shape by moving the shape 3 dots to the right and 3 dots of the shape by moving the shape 3 dots to the right and 3 dots of the shape by moving the shape 3 dots to the right and 3 dots of the shape by moving the shape 3 dots to the right and 3 dots of the shape by moving the shape 3 dots to the right and 3 dots of the shape by moving the shape 3 dots to the right and 3 dots of the shape by moving the shape 3 dots to the right and 3 dots of the shape by moving the shape 3 dots to the right and 3 dots of the shape by moving the shape 3 dots to the right and 3 dots of the shape by moving the shape 3 dots to the right and 3 dots of the shape by moving the shape 3 dots to the right and 3 dots dots dots dots dots dots dots dots	Draw a slide of the shape by moving the shape 1 dot to the right and 2 dots up. Draw a slide of the shape by moving the shape 3 dots to the right and 3 dots down Draw a slide of the shape by moving the shape 3 dots to the right and 3 dots down	Draw a slide of the shape by moving the shape 1 dot to the right and 2 dots up. Draw a slide of the shape by moving the shape 3 dots to the right and 3 dots down. Draw a slide of the shape by moving the shape 3 dots to the right and 3 dots down.

Name: _

Complete the pattern.

Jenna read 12 books. Ava read 3 fewer books. How many books did Ava read?

What is the difference for 5 - 3?

03 01 07 02

7 + 5

6 + 8





